

Topics for the course

Basic words and greeting

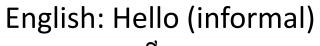
Basic reading and speaking structure

Counting number

Telling direction

Role-play

Authenticity



Khmer: ស្ចុស្តី [Sour-sdei]

Thai:

English: Hello (informal)

Khmer: ស្ចូស្តី [Sour-sdei]



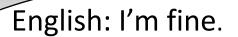




Khmer: អ្នកសុខសប្បាយទេ?

[Neah sok sabay te'?]

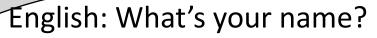
Thai:



Khmer: ខ្ញុំសុខសប្បាយទេ

[Khnohm sok sabay te']





Khmer: តើអ្នកឈ្មោះអ្វី?

[Tae neah chhmours avei]

Thai:

English: My name is Fit.

Khmer: ខ្ញុំឈ្មោះហ្វឹត

[Khnohm Chhmours Fit]

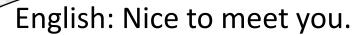


English: Nice to meet you.

Khmer: រឹករាយដោយបានជួបអ្នក

[Rik reay del ban joub neah]

Thai:



Khmer: រឹករាយដោយបានជួបអ្នក

[Rik reay del ban joub neah]



English: Where is your house?

Khmer: តើផ្ទះអ្នកនៅឯណា?

[Tae phtas neah nov ena?]

Thai:

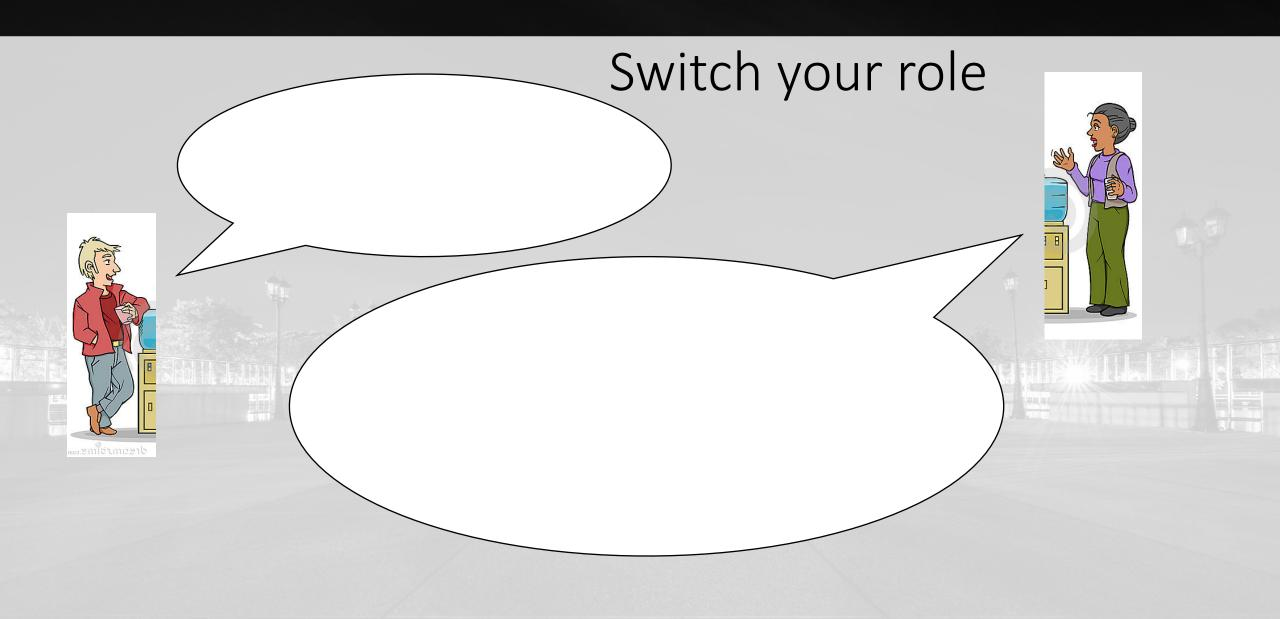
English: Go straight and turn right. My house number is 10, and the road number is 15.

Khmer: ទៅត្រង់រួចបត់ស្ដាំ ។ផ្ទះខ្ញុំលេខដប់ ផ្លូវលេខដប់ប្រាំ

[Dtov trang rouch bort sdahm.Phtas khnohm lek dob phlov lek dop pram]







Instructions

- Form a group of two people.
- Use the same pattern to make a dialogue in Khmer by using your own information (ONLY name and address).
- Film a video of your dialogue and submit it to the teacher as your assignment.



• English: Thank you

• Khmer: អរគុណ

• Thai: